

# SAM® Pelvic Sling II


FOR STABILIZATION OF PELVIC FRACTURES WITH THE CORRECT FORCE





### **SAM** Pelvic Sling II

· Just insert belt through buckle, pull strap, and secure



\* The buckle contains two stainless steel springs. Researchers have stated that "Artifacts proved negligible and did not affect posterior fracture visualization". (Krieg clinical trial)

#### SAM® PELVIC SLING II

#### Why does controlling circumferential force matter in the treatment of pelvic fractures?

At the time of initial evaluation, the exact type of fracture is usually unknown. In some cases, too little force will not close or stabilize the fracture; in others, too much force can collapse the pelvic ring. The SAM® Pelvic Sling II stands alone as the only pelvic binder preprogrammed to apply the safe and correct force for all pelvic fractures.

Trauma surgeons around the world recognize the importance of stabilizing pelvic fractures during the critical first "golden hour" following severe trauma. Because of the potentially devastating hemorrhage associated with such fractures, standard first aid protocol includes applying some type of circumferential binder around the patient's hips.

#### **FUNCTIONAL DESIGN**

The SAM® Pelvic Sling II is the first and only force-controlled circumferential pelvic belt. It is scientifically proven in peerreviewed studies to safely and effectively reduce and stabilize open-book pelvic ring fractures.

The SAM® Pelvic Sling II was designed not to over-tighten or under-tighten, unlike other commercial binders which allow unlimited force to be applied to the patient. Researchers at Legacy Health System utilized cadaver studies and clinical trials to determine the optimum range of force required to safely and effectively close an unstable pelvic fracture.

#### ONE-PIECE DESIGN

The SAM® Pelvic Sling II offers a simple one-piece design with no detachable hardware. It is compact, easy to use (only three steps), and quick to apply (usually in less than one minute). Our standard size fits, without cutting or trimming, 98% of the adult population.

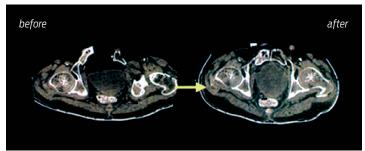
The patented SAM® AUTO-STOP buckle is programmed to stop your pull once the correct compression force has been obtained. Two prongs are released from the buckle, which stops the belt from further tightening. (It does not require a fine touch to operate and gives clear feedback by sound and feel to confirm correct application.)

### MADE IN THE USA

#### **ONE-PIECE DESIGN CONTINUED**

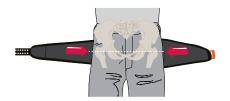
The sling is durable and unaffected by extremes of moisture and temperature or by exposure to hard or sharp objects. It is also radiolucent, MRI conditional, and can be cleaned for re-use with common detergents or anti-microbial solutions.

#### **IMAGE OF OPEN-BOOK PELVIC FRACTURE**

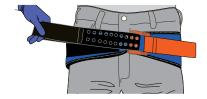




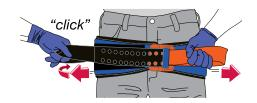
### 3-STEP APPLICATION



**O1** Remove objects from patient's pocket or pelvic area. Place SAM® Sling II black side up, beneath patient at level of trochanters (hips).



**O2** Place **BLACK STRAP** through buckle and pull completely through.



O3 Hold ORANGE STRAP and pull BLACK STRAP in opposite direction until you hear and feel the buckle "click". Maintain tension and immediately press BLACK STRAP onto surface of SAM® Pelvic Sling II to secure. (You may hear a second click as the sling secures.)

#### **FEATURES**

- Scientifically and clinically proven to provide safe and effective force to stabilize pelvic fractures
- Buckle maintains correct force; cannot be over-tightened
- Standard size fits 98% of population. Available in Small, Standard and Large sizes.
- "Click" provides clear feedback to confirm correct force and application
- Low friction posterior slider facilitates transfers
- Front of Sling is narrow and tapered to facilitate urinary catheterization, interventional radiology, external fixation and abdominal surgery

- Fabric does not stretch and cleans for reuse with standard detergents or antimicrobial solutions
- Radiolucent (allowing for X-rays and CT-scans without removal)\*
- Ease of application: just insert belt through buckle, pull strap, and secure
- · Reusable, not a onetime use device
- · Latex free
- No need to cut or trim to size



#### FAQ'S

## WHY DOES CONTROLLING CIRCUMFERENTIAL FORCE MATTER IN THE TREATMENT OF PELVIC FRACTURES?

At the time of initial evaluation, the exact type of fracture is usually unknown. In some cases, too little force will not close or stabilize the fracture; in others, too much force can collapse the pelvic ring. The SAM® Pelvic Sling II stands alone as the only pelvic binder pre-programmed to apply the safe and correct force for all pelvic fractures.

## WHAT IS THE DIFFERENCE BETWEEN THE SAM PELVIC SLING II AND OTHER DEVICES USED IN EMERGENT CARE?

The SAM® Pelvic Sling II is designed so it cannot be overtightened. It is the only pelvic binder that will not allow a compression force greater than required to safely and effectively stabilize pelvic ring fractures. It provides the correct force each time, every time. This is documented in almost 100 peer review journals and national and international plenary session presentations.

## CAN THE SAM PELVIC SLING II BE USED ON A SUSPECTED PELVIC FRACTURE, EVEN IF IT IS NOT AN OPEN-BOOK FRACTURE?

There are no reported contraindications to using the SAM® Pelvic Sling II on any suspected pelvic fracture or injury. Peer-review studies have shown no contraindication to applying the SAM® Pelvic Sling II on lateral compression fractures.

| PART No     | DESCRIPTION   |
|-------------|---|
| SL556652-SM | Small: Hip Circumference: 27-47" (69-119cm)           |
| SL556652    | Standard: Hip Circumference: 32-50" (81-127cm)        |
| SL556652-LG | Large: Hip Circumference: 36-60" (91-152cm)           |
| SL556652-OD | Military: Olive, Hip Circumference: 32-50" (81-127cm) |

From the makers of the SAM® Splint, SAM® Juctional Tourniquet SAM® Soft Shell Splint, SAM® Chest Seal, ChitoSAM $^{\rm TM}$  and Blist-O-Ban $^{\rm S}$ .

He adquartered in Wilson ville, OR, our products are distributed globally in over 60 countries.

MANUFACTURED BY:



27350 SW 95th Ave, Ste 3038 Wilsonville, OR 97070 USA

"We exist to measurably improve pre-hospital patient care through innovative solutions to the toughest challenges in the field"

## HOW DOES THE SAM PELVIC SLING II AFFECT THE SKIN'S SURFACE?

Interface pressures have been measured under the SAM® Pelvic Sling II and these pressures are usually very low. If the SAM® Pelvic Sling II is to be applied for extended periods, the skin should be inspected at regular intervals. Be especially observant when massive fluid resuscitation is required. Under these conditions, the SAM® Pelvic Sling II may have to be periodically released to accommodate increased pelvic volume. Be aware the SAM® Pelvic Sling II should be released very slowly.

#### HOW DO I CLEAN THE SAM PELVIC SLING II?

The SAM® Pelvic Sling II can be cleaned by hand washing with standard detergent or broad spectrum antimicrobial solutions and can be reused multiple times if desired.

#### **RESEARCH STUDIES**

*In a Sling: An Integrated Review of Pelvic Binders as a Best Practice*; Hall, Nicholas, Giodt, David; EMS1.com; 2013 Feb. 5.

Car Versus Bicycle: Conclusion; David W. Ross, DO, FACEP, Carol Wichman, BSN, MSN, and Mike MacKinnon, BSN, CEN, CCRN, CCFRN; Air Medical Journal; 28:6, 268-271, 2009.

New Concepts in the Prehospital and ED Management of Pelvic Fractures; Marvin A. Wayne, MD; Israeli Journal of Emergency Medicine; 6:1, 39-42, 2006.

Emergent Stabilization of Pelvic Ring Injuries by Controlled Circumferential Compression: A Clinical Trial; James C. Krieg, MD, Marcus Mohr, MS, Thomas J. Ellis, MD, Tamara S. Simpson, MD, Steven M. Madey, MD, and Michael Bottlang, PhD; Journal of Trauma; 59:659-664, 2005.

Noninvasive Reduction of Open-Book Pelvic Fractures by Circumferential Compression; Bottlang, M., Simpson, T., Sigg, J., Krieg, J.C., Madey, S.M., Long, W.B.; Journal of Orthopedic Trauma; 16:6, 367-73, 2002.

Emergent Management of Pelvic Ring Fractures with Use of Circumferential Compression; Bottlang, M., Krieg, J. C., Mohr, M., Simpson, T. S., Madey, S.M.; Journal of Bone and Joint Surgery; 84-A (Supplement 2): 43-47, 2002.

#### CUSTOMER SERVICE

customerservice@sammedical.com T 503.639.5474 F 503.639.5425 TF 1.800.818.4726

**SKYPE** customerservicesam

Rev. SLI-206-CIV-7